www.ridgelandsc.gov

RIDGELAND, SOUTH CAROLINA Market Guide

City Contact Information



Dennis E. Averkin

P.O. Box 1119 One Town Square Ridgeland Ridgeland, SC 29936

0: 843.726.7504

daverkin@ridgelandsc.gov

www.ridgelandsc.gov

Peer Analysis

The Peer Analysis, built by Retail Strategies along with our analytics partner (Tetrad) identifies analogue retail nodes within a similar demographic and retail makeup. The Peer Analysis is derived from a 5 or 10 minute drive time from major comparable retail corridors throughout the country. The variables used are population, income, daytime population, market supply and gross leasable area. The following are retail areas that most resemble this core city:

Peer Trade Areas

500 W Boyce St Manning SC Gaffney SC 1204 Bonner Rd Batesburg SC 290 Willis St 5098 Chesnee Hwy Chesnee SC 7011 Harvey Ct Aiken SC Pageland SC 209 S Vanlingle Mungo Blv Woodruff SC 341 N Main St 1661 Neeses Hwy Orangeburg SC

Demographics

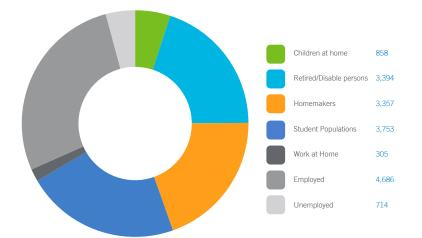






\$40,288

Daytime Population 17,066 (Custom Trade Area)



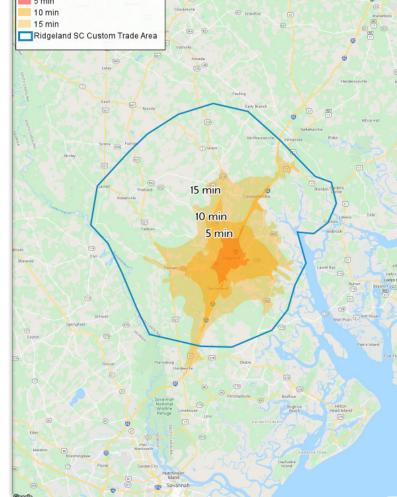
7,396

DEMOGRAPHIC PROFILE 5 Mile Radius 10 Mile Radius 2020 Estimated Population 8,455 10,693 15,224 Daytime Population 7.757 8,616 13,501 Median HH Income \$35,792 \$36,986 \$41,135 Number of Households 1,506 2,251 3,911 10 Minute DT 15 Minute DT 5 Minute DT 13,844 2020 Estimated Population 6,603 10,289 Daytime Population 6,287 11,669 \$34,646 \$36,846 \$39,221 Median HH Income Number of Households 1,441 2,755 3,594

Ridgeland SC Custom Trade Area

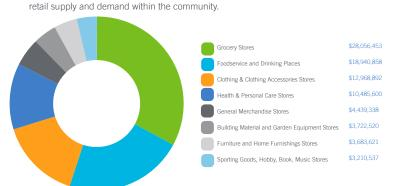






GAP Analysis \$85,507,819 (Custom Trade Area)

The Gap Analysis is a summary of the primary spending Gaps segmented by retail category. It measures actual consumer expenditures within the City's trade area and compares it to the potential retail revenue generated by retailers in the same area. The difference between the two numbers reflects leakages, or the degree to which consumers travel outside the community for certain retail goods and services. The Gap analysis is a useful tool to gauge



Focus Categories

The top categories for focused growth in the municipality are pulled from a combination of leakage reports, peer analysis, retail trends and real estate intuition. Although these are the top categories, our efforts are inclusive beyond the defined list.

Let us know how we can help you find a site!







Merchandise





RIDGELAND, SOUTH CAROLINA

Maior Retail & Restaurants